| DRAWINGLIST  |                                |  |  |  |
|--------------|--------------------------------|--|--|--|
| AlOI         | TITLE PAGE                     |  |  |  |
| A102         | EXISTING & PROPOSED SITE PLAN  |  |  |  |
| <b>A1</b> 03 | KITCHEN LAYOUT                 |  |  |  |
| AI04         | EXISTING & PROPOSED FLOOR PLAN |  |  |  |
| <b>A1</b> 05 | ELEVATIONS                     |  |  |  |
| A106         | SECTIONS                       |  |  |  |
| AI07         | ADA DETAILS                    |  |  |  |
| A108         | ROOF PLAN/LID PLAN             |  |  |  |
| SN-1         | STRUCTURAL NOTES               |  |  |  |
| 5-1          | FOUNDATION PLAN                |  |  |  |
| 5-2          | FRAMING PLAN                   |  |  |  |

## PARKING ANALYSIS

SD-1 DETAILS

EXISTING PARKING REQUIRED: RESTAURANT USE: 1,650+483 = 2,133 SF / 100 = 21.33 - 21 REQ. OFFICE \$ AMP : STORAGE USE: 893 SF / 500 = 1.78 = 2 REQ, TOTAL PARKING REQUIRED: 21 PLUS 2 = 23 SPACES 40% OF REQUIRED PARKING CAN BE COMPACT: 25 X 40% = 10 SPACES TOTAL PARKING PROVIDED: 25 HANDICAP = I SPACE STANDARD=15 SPACES COMPACT=95PACES PROPOSED REQUIRED SPACES NEEDED: RESTAURANT LISE: 243 SQ.FT + 407 SQ.FT = 650 SF/100 = 6.50 - 6 REQ. OPEN OUTDOOR EATING AREA: 517 SF = 517 SF/0 = 0 REQ. TOTAL PARKING REQUIRED: 23 + 6 = 29 SPACES TOTAL PARKING PROVIDED: 45 COMPACT = 45 X 40% = 18 SPACES ALLOW

COMPACT = 8 SPACES PROVIDED STANDARD = 35 SPACES ADA = 2 SPACES

| (E) TOTAL SITE AREA =           | 30,148.2 SF |
|---------------------------------|-------------|
| (E) RESTAURANT FLOOR AREA (ZC)= | 3,026 SF    |
| OCCUPACY:                       | GROUP A-2/B |

2,133 SF (E) RESTAURANT FLOOR AREA

(E) RESTAURANT OCCUPACY LOAD 112 MAX. OCCUPANCY

(E) FRONT PATIO/OUTDOOR EATING 407 SF 243 SF (N) INDOOR EATING AREA (N) BACK PATIO/OUTDOOR DINING

(N) RESTAURANT OCCUPACY LOAD 124 MAX. OCCUPANCY

OFFICE FLOOR AREA = 839 SF BUILDING HEIGHT = 25 F.T TYPE VA W/ FIRE SPRINKLERS CONSTRUCTION TYP = F.A.R 3,026 / 30,148.2 = 0.10 = 10%

## OCCUPANT LOAD:

PER ZONING CODE

| ROOM NAME  | AREA           | LEAD FACTOR                        | #OCC.LOAP |
|--|----------------|------------------------------------|-----------|
| (E) DINING AREA                                  | 1650 SF        | 15 NET                             | 110       |
| (N) DINING AREA                                  | 243 SF         | 15 NET                             | 16        |
| (N) PINING AREA<br>ENCLOSED (E) PATIO            | 407 SF         | 15 NET                             | 27        |
| (N) OPEN PATIO<br>EATING AREA                    | 517 <i>5</i> F | 15 NET                             | 34        |
| KITCHEN & SERVING<br>STORAGE<br>FOOD PREPARATION | 542 SF         | COMMERCIAL<br>KITCHEN<br>200 GROSS | 2         |

TOTAL OCCUPANT LOAD: 112 (E) OCCUPANCY TO REMAIN,

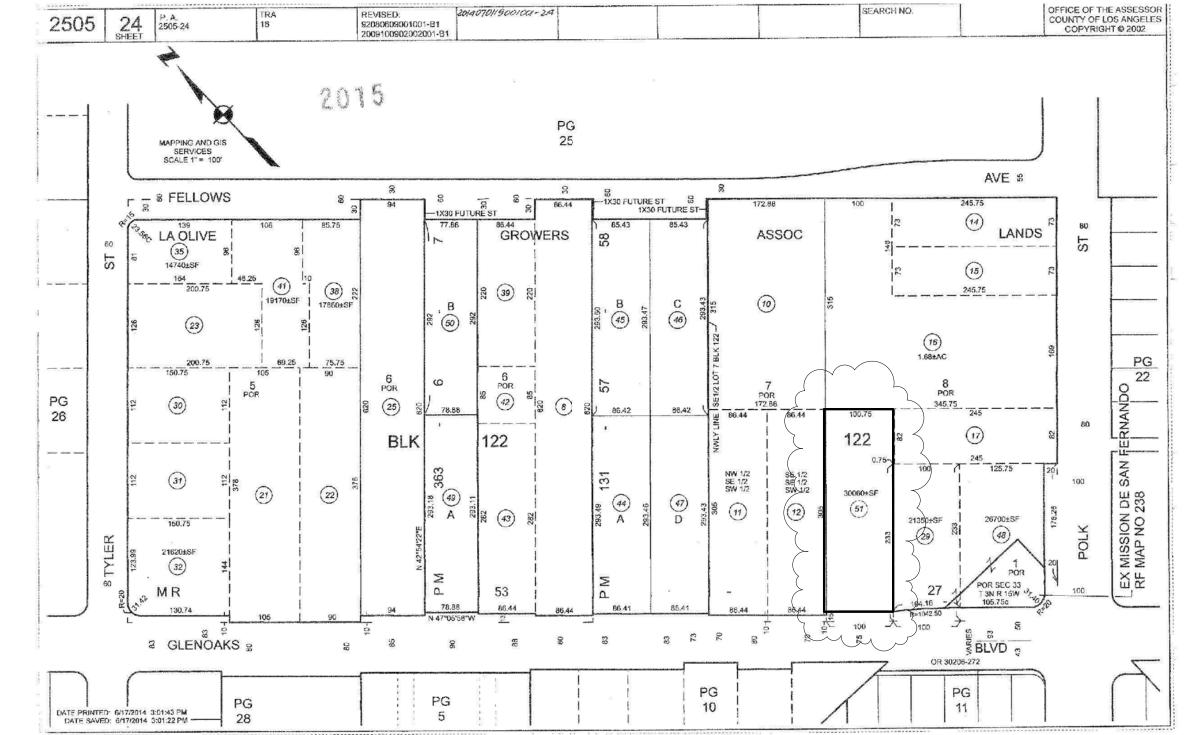
77 NEW OCCUPANCY 189 TOTAL OCCUPANCY LOAD TOTAL BUILDING SQFT:

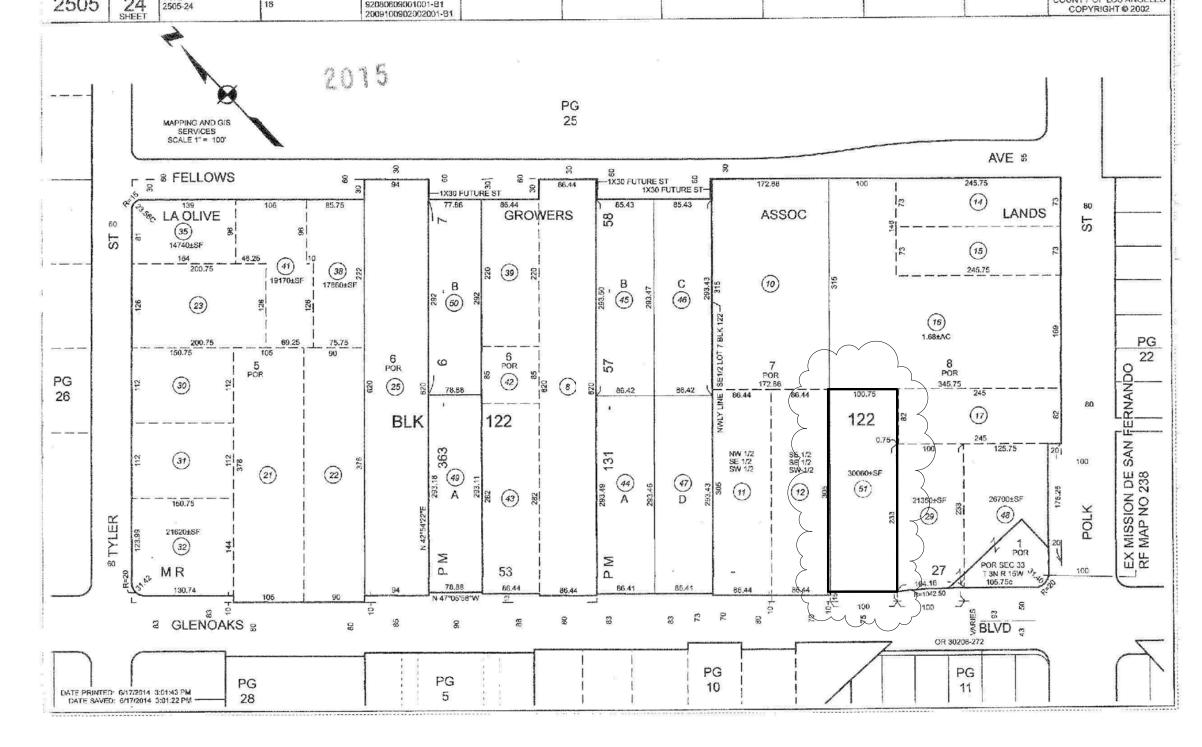
3,026 SQFT

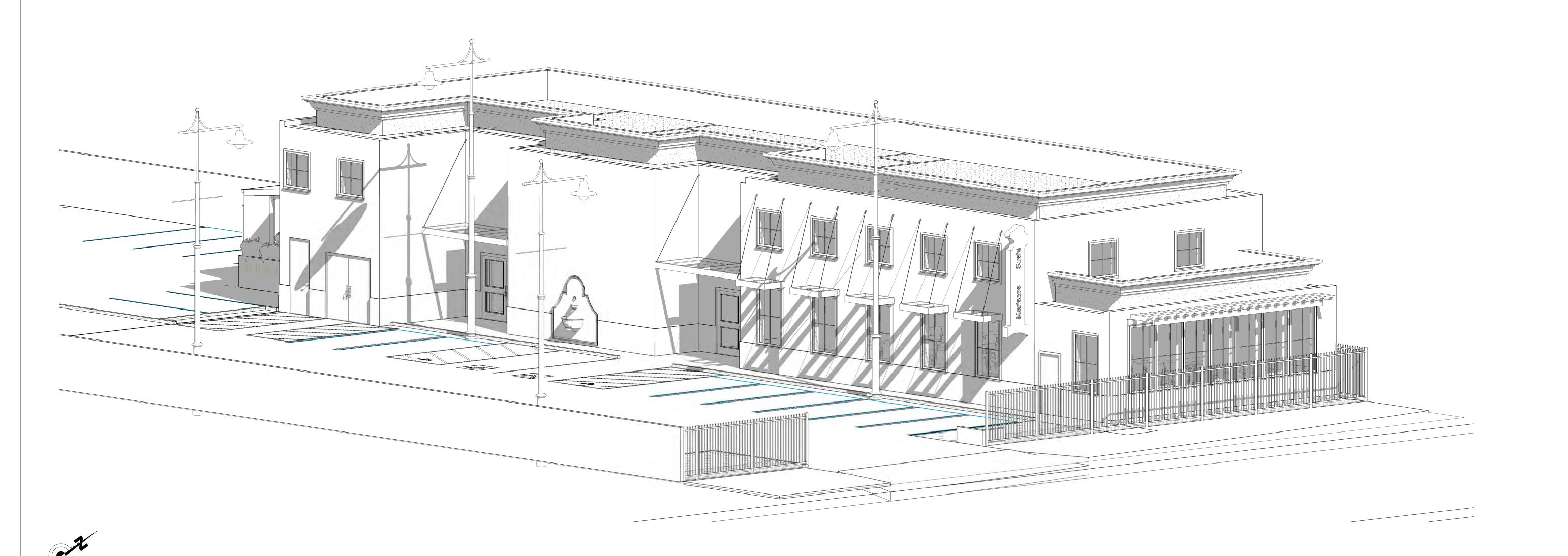
TOTAL SEATING: 96 NUMBER OF INDOOR SEATS 28 NEW # OF OUTDOOR SEATS

124 TOTAL SEATS

## PARCEL MAP







PROJECT INFORMATION

13076 N GLENOAKS BLVD 91342

LOS ANGELES OLIVE GROWERS

ASSOCIATION LANDS

2505024051

30,148.2 SF

CI-IXL-K-CPIO

PROJECT APPRESS:

CONSTRUCTION TYPE:

PROJECT DESCRIPTION:

PER ZA-2020-965-CUB-CUX

- EXPAND (E) DINING AREA (13'-1" X 33'-4") AT

- ADD (N) INDOOR DINING AREA (IRR 19' X 14'-4") AT

- ADD (N) OPEN OUTDOOR EATING AREA (26'-5" X

19'-9") AT REAR TO (E) RESTAURANT & OFFICE

- ADD (N) STAGE & DANCING AREA PER 275 SF

- (NFPA-13 FIRE SPRINKLERS THROUGHOUT)

ALL PLAN DONE PER BUILDING AND SAFETY

APPLICATION 20014-20000-05459-B20VNI5910

APN:

TRACT:

LOT AREA:

ZONING:

FRONT,

REAR \$



16306 BLACKHAWK ST GRANADA HILLS CA 91344 (8**18**) 644 34 34 WWW.SKEDIO.COM

| NO. | PESCRIPTION | DATE |
|-----|-------------|------|
|     | Revision 1  | PI   |
|     |             |      |
|     |             |      |
|     |             |      |
|     |             |      |

OWNER:


JESUS H. GUZMAN / JOSE H.LOPEZ

LOS MARISCOS

TITLE PAGE

| PROJECT NUMBER | 19-0002 |
|----------------|---------|
| DATE           | 9.5.19  |
| DRAWN BY       | Д       |
| CHECKED BY     | C       |
|                |         |





D. INTERIOR EXIT DISCHARGE ELEMENTS, AS PERMITTED IN

SECTION 1028.1, IN BUILDINGS REQUIRED TO HAVE TWO

OR MORE EXITS.

- INTERNALLY ILLUMINATED SIGNS SHALL BE LISTED AND LABELED

AND SHALL BE INSTALLED IN ACCORDANCE WITH THE

MANUFACTURER INSTRUCTIONS AND SECTION 2702. (1013.5)

- EXIT SIGNS SHALL BE ILLUMINATED AT ALL TIMES. (1013.3)

BE ILLUMINATED AT ALL TIMES THE BUILDING SPACE SERVED BY

- THE MEANS OF EGRESS ILLUMINATION LEVEL SHALL NOT BE LESS

THE MEANS OF EGRESS IS OCCUPIED.

THAN I FOOT-CANDLE AT THE WALKING SURFACE

LOS MARISCOS

(P) FLOOR

PROJECT NUMBER 19-0002 9.5.19

WIDTH HEIGHT

4' - 0"

4' - 0"

As indicated